Megatest/Logpro Training

Using Megatest and Logpro for creating flows and automation for software, EDA, or Unix infrastructure at the unit, functional, and regression levels.

Matt Welland, 2016

- ;; Copyright 2006-2012, Matthew Welland.
- ;;
- ;; This file is part of Megatest.
- ;;
- ;; Megatest is free software: you can redistribute it and/or modify
- ;; it under the terms of the GNU General Public License as published by
- ;; the Free Software Foundation, either version 3 of the License, or
- ;; (at your option) any later version.
- ;;
- ;; Megatest is distributed in the hope that it will be useful,
- ;; but WITHOUT ANY WARRANTY; without even the implied warranty of
- ;; MERCHANTABILITY or FITNESS FOR A PARTICULAR PURPOSE. See the
- ;; GNU General Public License for more details •
- ;;
- ;; You should have received a copy of the GNU General Public License
- ;; along with Megatest. If not, see http://www.gnu.org/licenses/>.
- ;;

Training Overview

- Background
- · Getting started
 - Dashboard/command line (existing flow)
 - Running tests and managing runs
 - Creating a flow
 - configs: megatest, runconfig
 - tests/tasks: testconfig, logpro
 - Getting information about runs and tests
- Preview of advanced Megatest topics
- Future Megatest development

What does Megatest do?

- Run tests or tasks with
 - one or many steps
 - dynamic test dependency calculation
 - on multiple hosts
 - multi-level iteration
- Report, record and roll up state, status and data
 - state: RUNNING, COMPLETED
 - status: PASS, FAIL, WARN, CHECK
 - data: slew rate, count of failed assertions etc.
- Organize "runs" by project specific variables

Megatest Design Philosophy

Factors for Sustainable Automation

Self-checking	write directed or self-checking tests (avoid delta based tests)
Traceable	environment variables, host OS, etc. captured and recorded.
Immutable	once run do not modify, reuse or overwrite tests.
Repeatable	this test result can be recreated in the future
Relocatable	the test area can be checked out and the tests run anywhere
Encapsulated	test run area is self-contained with all inputs and outputs kept
Deployable	anyone on the team, at any site, at any time can run the tests

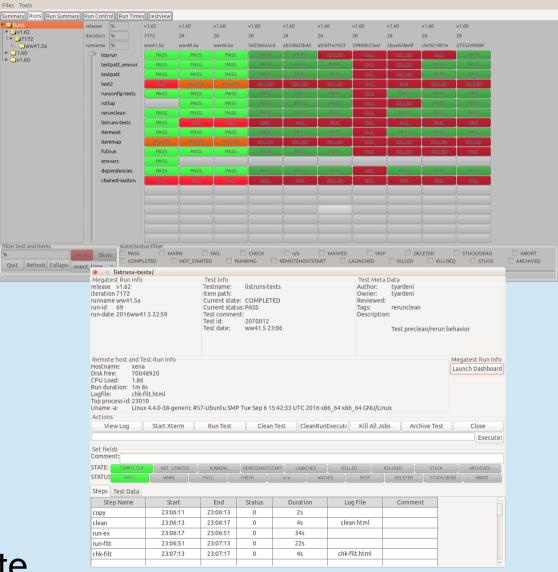
Wisdom is knowing when it is ok to bend or break the rules!

Megatest strives to make it straightforward to do things right but still possible to get the job done when the rules must be bent or broken.

Dashboard/Test Control Panel

Megatest dashboard matt:/home/matt/data/megatest/ext-tests

- dashboard
 - browse runs
 - filtering
 - target
 - runname
 - test pattern
 - state/status
 - launch runs
- test control panel
 - xterm
 - view log
 - cleanrunexecute



Terminology

target	one or more "keys" separated by "/", used to organize runs hierarchically; examples include platform, release, architecture, stage (e.g. development, final QA, alpha, beta) and so forth. E.g target = x86/centos/dev where the keys are ARCHITECTURE, OS, and RELEASE. A target is a context.
run name	unique name (within a single target grouping) for a run, a common idiom is to use week and day numbers: e.g w41.6 (use unix command: date +w%V.%u)
run	a group of tests run under a single target and run name
test or task	a self-contained area with scripts and data to achieve some testing or automation goal
iterated test	a single test run multiple times with variables iterated over a range of values
state	the state of a test; NOT_STARTED, RUNNING, COMPLETED etc.
status	the current status of this test given its state; PASS, FAIL, n/a

Architecture

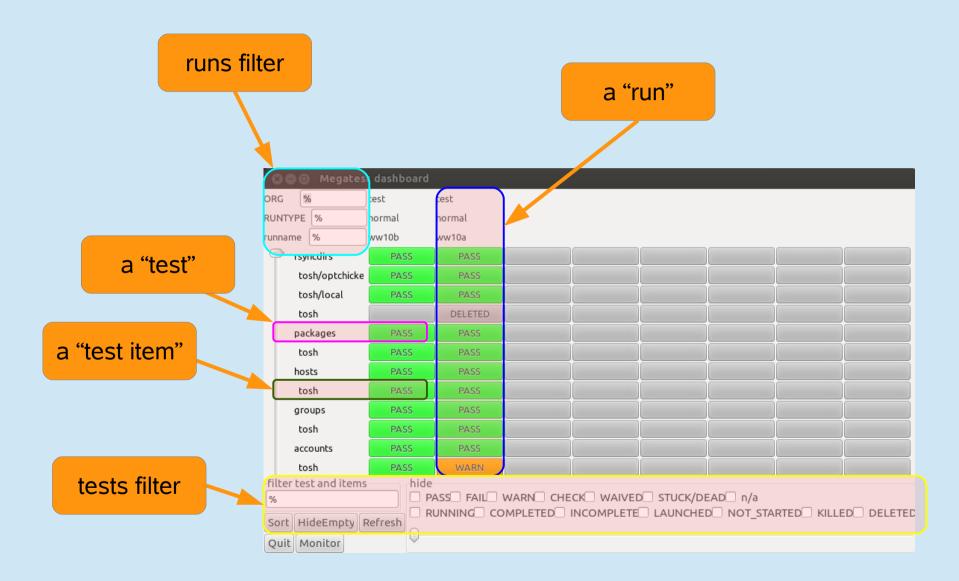
- config files, static state, human input
 - megatest.config
 - runconfigs.config
 - tests/<testname>/testconfig
- SQL database, dynamic state
 - megatest.db
- Tools
 - megatest (command line), dashboard (gui), and logpro (log file analysis via rules), refdb (text based data base)

Getting Help

- Command line help:
 - megatest -h
 - or try: viewscreen "megatest -h |& less"
- The user manual:

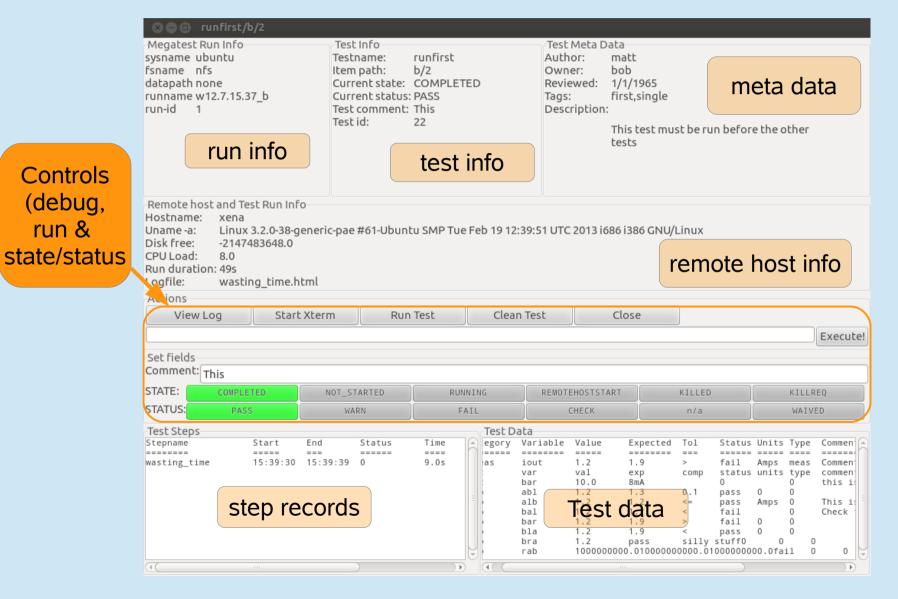
megatest -manual

dashboard



Do live demo of dashboard here.

test control panel



Do live demo of test control panel here.

Run Management

- Launching runs
 - command line: "megatest -run ..."
 - test control panel: push "run" then "execute"
- Removing runs
 - command line: "megatest -remove-runs ..."
- · Archiving runs
 - command line: "megatest -archive ..."

note: all these commands require the use of additional selector parameters such as -target and -runname

Task/Test Management

- Killing jobs
 - In the gui set status to "KILLREQ" and the job will be killed.
 - Command line example:

megatest -set-state-status KILLREQ,FAIL -target ubuntu/nfs/none \ -runname w10.2a -testpatt %/% -state RUNNING,LAUNCHED

• Changing state and status of tests

- Use -set-state-status, see example above.

 Add "-rerun FAIL" to your launch command line to force the re-run of failed jobs

Test Selectors

- · -testpatt testpattern/itempattern
 - wild card is "%"
 - % synonymous with %/%
 - %/ toplevel tests (no items)
- comma separate multiple patterns (OR)

%/,%/a/b All toplevel + any items matching a/a

Getting information

- · -list-runs pattern
 - lists runs with runname matching pattern.
- · -extract-ods
 - creates an open-document spreadsheet
- Miscellaneous queries
 - -list-disks
 - -list-targets
 - -list-db-targets

Config File Syntax

The config file syntax was designed to be:

- simple and forgiving to syntax mistakes
- easy to understand and trace where values originated
- expressive enough for complex needs.

	Example	description of the example
Sections	[setup]	Variables defined on subsequent lines will be in the "setup" section
Variables	ABC 1	Variable "ABC" will have the value "1"
[] directives	[include a.txt]	include file "a.txt", see manual for all directives
#{ } text substitutions #{shell Is \$PWD}		replace the #{ } with the output of the ls \$PWD command. Note that newlines are replaced with spaces.

Config File Text Substitutions

NOTE: [] substitutions can be deferred by megatest and executed just before launching a test but #{ } substitutions are done as each line is read.

[include filename]	Includes filename. Ignores if filename does not exist
[system command]	replaced with output from command
#{shell command}	replaced with output from command
#{system command}	replaced with the exit code of command
#{scheme (schemecode)}	replaced with the result of evaluating (schemecode)
#{getenv VAR}	replaced with the value of environment variable VAR
#{get section var}	replaced with the value of var from section
#{rget var}	use runconfig rules to get a variable

Creating a Megatest Area

- Required Config files
 - megatest.config
 - runconfigs.config
- Tests
 - testconfig
- Can use the helper "wizards"

megatest -create-megatest-area
megatest -create-test <testname>

Setup Megatest Area (Review)

- · Config files
 - megatest.config
 - Target A/B/C ...
 - One or more "keys" (the "A", "B" and "C")
 - Choose carefully! They cannot be changed after your megatest.db is created
 - links area (the link tree to all your tests)
 - runs disk (can add more over time)
 - Lowest usage disk used first
 - Link tree symlinks point into run areas
 - runconfigs.config
 - can be empty initially

Required Config Files

megatest.config

[fields] PLATFORM TEXT OS TEXT

[setup]
Adjust max_concurrent_jobs to limit parallel jobs
max_concurrent_jobs 50

This is your link path, best to set it and then not change it linktree #{getenv MT RUN AREA HOME}/linktree

Job tools control how your jobs are launched
[jobtools]
useshell yes
launcher nbfake

You can override environment variables for all your tests here [env-override] EXAMPLE VAR example value

As you run more tests you may need to add additional disks # the names are arbitrary but must be unique [disks] disk0 #{getenv MT RUN AREA HOME}/runs

runconfigs.config

[default] ALLTESTS see this variable

Your variables here are grouped by targets [SYSTEM/RELEASE]
[SYSTEM_val/RELEASE_val]
ANOTHERVAR only defined if target is SYSTEM val/RELEASE val

Example testconfig

testconfig

```
# Add additional steps here. Format is "stepname script"
[ezsteps]
step1 step1.sh
step2 step2.sh
# Test requirements are specified here
[requirements]
waiton setup
priority 0
# Iteration for your tests are controlled by the items section
[items]
COMPONENT parser datastore transport analyzer
[logpro]
step1 ;;
   (expect:error in "LogFileBody" = 0 "No errors" #/err/i)
# test meta is a section for storing additional data
# on your test
[test meta]
author matt
owner matt
description An example test
tags tagone, tagtwo
reviewed never
```

Megatest Information

- Main development site
 http://www.kiatoa.com/fossils/megatest
 http://www.kiatoa.com/fossils/logpro
- Mirror

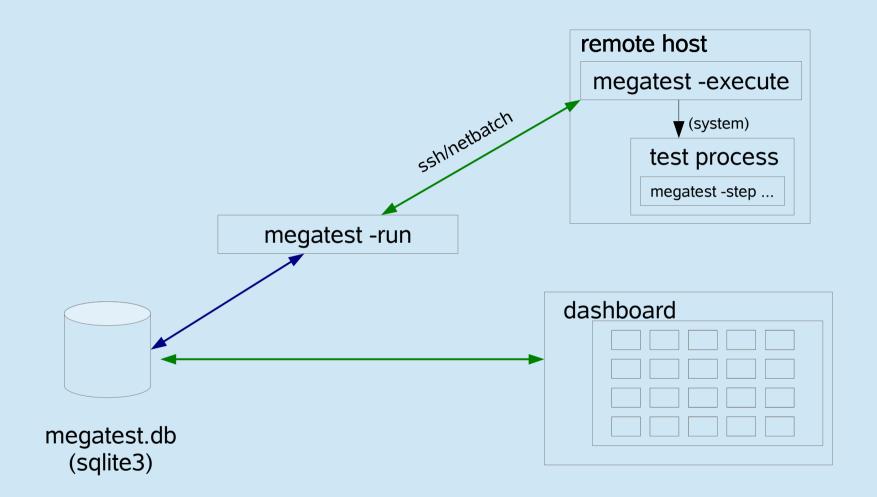
http://chiselapp.com/user/kiatoa/repository/megatest http://chiselapp.com/user/kiatoa/repository/logpro

• SourceForge Page

http://sourceforge.com/projects/megatest

Backup

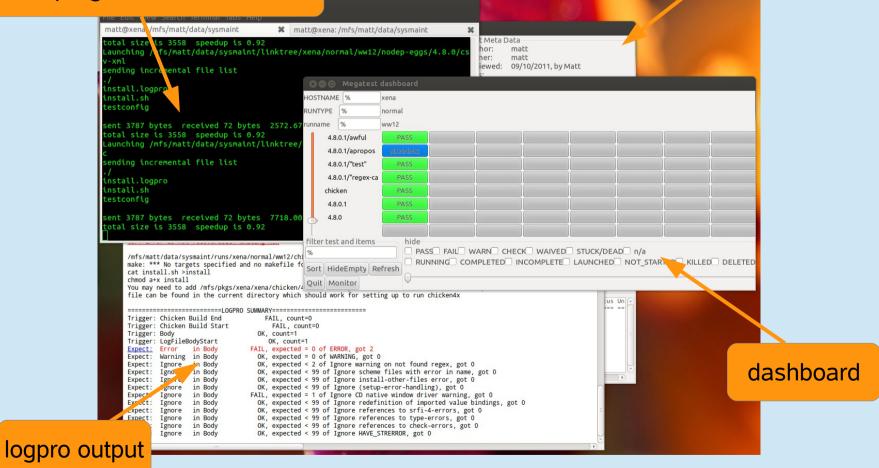
How it Works



A Day in The Life.

test control panel (in background)

run progress seen in xterm



Writing a Test "checkspace"

- Write a test that checks for available space
 - tests can "waiton" this test before running.
- Our test will use this simple script, checkspace.sh:

```
#!/bin/bash -e
freespace=`df -k $DIRECTORY | grep $DIRECTORY | awk '{print $4}'`
if [[ $freespace -lt $REQUIRED ]];then
    echo "ERROR: insufficient space on $DIRECTORY"
    exit 1
else
    echo "There is adequate space on $DIRECTORY"
fi
```

Note: Files for this example can be found in "example" dir in Megatest distribution

Writing a Test "checkspace"

- · Commands to create test "checkspace"
 - mkdir -p linktree runs tests/checkspace
 - cd tests/checkspace
 - vi checkspace.sh
 - chmod a+x checkspace.sh
 - vi testconfig

```
# Add steps here. Format is "stepname script"
[ezsteps]
checkspace checkspace.sh
# Iteration for your tests are controlled by the items section
[itemstable]
DIRECTORY /tmp /opt
REQUIRED 1000000 100000
```

Writing a test "checkspace"

• Write a logpro file to analyze your results

(expect:error in "LogFileBody" = 0 "Any error" #/err/i)
(expect:required in "LogFileBody" = 1 "Sucess signature" #/adequate space/)

- |-- megatest.config
- |-- megatest.db
- |-- monitor.db
- -- runconfigs.config
- `-- tests
 - `-- checkspace
 - |-- checkspace.logpro
 - |-- checkspace.sh
 - `-- testconfig

Runing the "checkspace" Test

Run your test

From the directory where "megatest.config" exists run these commands:

dashboard &

megatest -runtests % -target x86/suse10 :runname w`date +%V.%u`

🗙 Megatest dashboard <2>	
PLATFORM K	
0S 🕅 suse10	
runname 🎉 w13.1	
checkspace PASS	
/tmp/1000000 PASS	
/opt/100000 PASS	
Cilture tract and items	
filter test and items	hide □ PASS □ FAIL □ WARN □ CHECK □ WAIVED □ STUCK/DEAD □ n/a
Sort HideEmpty Refresh	RUNNING COMPLETED INCOMPLETE LAUNCHED NOT_STARTED KILLED DELETED
Quit Monitor	
<u>Nuit</u> ronitor	

The "checkspace" Test Directories

```
|-- linktree
  `-- x86
    `-- suse10
       `-- w13.1
         `-- checkspace
            |-- opt
              -- 100000 -> /nfs/ch/disks/ch_unienv_disk005/ga_mrwellan/interim/src/megatest/example/runs/x86/suse10/w13.1/checkspace//opt/100000
            |-- testdat.db
            `-- tmp
              --- 1000000 -> /nfs/ch/disks/ch_unienv_disk005/ga_mrwellan/interim/src/megatest/example/runs/x86/suse10/w13.1/checkspace//tmp/1000000
-- runs
  `-- x86
    `-- suse10
       `-- w13.1
          `-- checkspace
            |-- opt
              ·-- 100000
                 |-- NBFAKE-2013WW13.1 09:57:48
                 |-- checkspace.html
                 I-- checkspace.log
                 |-- checkspace.logpro
                 I-- checkspace.sh
                 |-- megatest.csh
                 |-- megatest.sh
                 |-- mt launch.log
                 |-- testconfig
                 `-- testdat.db
             -- tmp
               -- 1000000
                 |-- NBFAKE-2013WW13.1 09:57:49
                 I-- checkspace.html
                 -- checkspace.log
                 |-- checkspace.logpro
                 |-- checkspace.sh
                 |-- megatest.csh
                 |-- megatest.sh
                 |-- mt launch.log
                 |-- testconfig
                 `-- testdat.db
```

Setup for Run "Flavors"

runconfigs.config

 [default]
 VARS here are inherited by all runs

[some/target] VARS here inherited in some/target runs

• NB// the last specified definition overrides prior definitions.

Setup Tests/Tasks

- A test or task is a set of scripts and data designed to do something or test something.
- Create in tests directory
- Test name limitations
 - No spaces or special characters
 - [a-zA-Z0-9_] and "-" are ok.

The testconfig file [setup]

· [setup]

runscript scriptname.sh

- The script must exist in the testconfig directory and be executable
- Output from the script is NOT captured by Megatest directly
- The script can be an executable or written in any scripting language

The testconfig file [ezsteps]

- · [ezsteps]
 - step1 script1.sh
 - The script "script1.sh" will be executed and its output redirected to the file step1.log.
 - If a logpro file step1.logpro exists it will be used to process the logfile step1name.log and generate the PASS/FAIL/WARN status.

The testconfig file [items]

[items]

VAR1 value11 value12 value13 ...

VAR2 value21 value22 value23 ...

- This will iterate this test with all possible combinations of VAR1 and VAR2 values.
- Results:
 - value11/value21, value11/value22, value11/value23, value12/value21, value12/value22, value12/value23 ...

The testconfig file [itemstable]

[itemstable]

- VAR1 value11 value12 ...
- VAR2 value21 value22 ...
 - This will iterate over the test with only aligned value combinations.
- · Result:
 - value11/value21, value12/value22 ...

NOTE: You can combine items and itemstable but they work independently and the result may not be what you expect.

The testconfig file [requirements]

[requirements]

waiton <testname ... >

 this test will not be launched until the listed tests are COMPLETED and PASS, WAIVE or SKIP.

jobgroup <groupname>

 this test will be added to the named job group and the relevant max concurrent jobs will apply

mode toplevel

• this test will proceed once all it waiton tests are completed with any status.

The testconfig file[test_meta]

- author matt
- · owner bob
- description The description can run to multiple lines but subsequent lines must be indented with spaces.
- tags first, single
- reviewed 09/10/2011, by Matt

Megatest Calls in Tests

- -step stepname
 - mark the start or end of a step
- -test-status
 - set the state and status of a test
- -setlog logfname
 - set the path/filename to the final log relative to the test directory.
- -set-toplog logfname
 - set the log for a series of iterated tests

Other Megatest calls

• -summarize-items

for an itemized test create a summary html (usually called automatically)

· -m comment

insert a comment for this test, can be used with any of the above calls

· -test-files or -test-paths

Use the database to search for files or paths in the test run area

Example Megatest in-test calls

• -step

\$MT_MEGATEST -step step1 :state start :status
running -setlog step1.html

· -test-status

(Mark a test as completed and trigger a rollup to the parent test of overall status)

\$MT_MEGATEST -test-status :state COMPLETED :status
AUTO

· -test-path

export EZFAILPATH2=`\$MT_MEGATEST -test-paths -target
\$MT_TARGET :runname \$MT_RUNNAME -testpatt
runfirst/a%`

Environment Variables

MT_TARGET	Contains the target for this run
MT_RUNNAME	The run name
MT_MEGATEST	Full path to megatest executable
MT_TEST_RUN_DIR	The area where the test itself runs
MT_TEST_NAME	The name of the current test
MT_ITEM_INFO	Data on the iteration
MT_RUN_AREA_HOME	The base area for this regression
MT_CMDINFO	Used internally by megatest
MT_DEBUG_MODE	Used to propogate debug mode to underlying megatest calls.
MT_LINKTREE	Full path to the link tree, use to find tests

Additional Features

- Run locking
 - Prevents removing or adding tests to a run
 -lock
 - -unlock

Logpro

· Logpro syntax

Logpro uses scheme calls directly and the full power of scheme is available. However 99% of logpro rule files will not need anything other than the base logpro rules.

· Documentation at: http://www.kiatoa.com/fossils/logpro

Rule	Example
expect:error	(expect:error in "Logf" = 0 "Err desc" #/err1/i)
expect:ignore	(expect:ignore in "Logf" < 10 "Err desc" #/err2/i)
expect:warning	(expect:warning in "Logf" = 0 "Desc" #/warn1/i)
expect:required	(expect:required in "Logf" = 1 "Desc" #/reqrd/i)
expect:waive	(expect:waive in "Logf" = 0 "Err desc" #/err3/i)
expect:value	(expect:value in "Logf" 10 1 "Err desc" #/(\d+)/i)
trigger	(trigger "start" #/Start logfile/)
section	(section "Logf" "start" "end")
hook:add	(hook:add "err1" "err1.pl #{msg}")

Purpose

Flags errors matching the pattern err1 Ignore errors matching the pattern err2 Lines matching pattern warn1 flagged as warning Line matching pattern reqrd must exit in log file Waive error matching pattern err3 The number matched must be 10 +/- 1 Set trigger "**start**" on line with "Start logfile" string. Section **Logf** starts at trigger **start**, ends at **end** On err1 call the err1.pl script with msg as param

Advance Logpro Usage

- Data collection
 - Capturing with logpro
 - Rolling up with Megatest

Waiver Propagation

This test failed and was manually set to WAIVED in the next run

This test uses diff and logpro to determine if ok to propagate WAIVED

waiver_1.html - Konqueror
Location Edit View Go Bookmarks Tools Settings Window Help
I Q Q Q Q Q A A X X Q A A A
😰 Lgcation: 💽 /nfs/ch/disks/ch_unienv_disk005/qa_mrwellan/interim/src/megatest/test/fullrun/imp/mt_runs/ubuntu/nfs/n 🔻 🚽
LOGPRO RESULTS Summary is here (processed by logpro version 1.07, tool details at logpro)
4 30d4 29
< eclogin-errors.labramow.14523 431a431.432
<pre>> eclogin-errors.labramow.18281</pre>
> eclogin-errors.labramow.2662
4 3 3 d 4 3 3
< eclogin-errors.labramow.32764 458,459d457
< eclogin-errors.pratikbx.15547
< eclogin-errors.pratikbx.18077
460a459,460
> eclogin-errors.pratikbx.23458
> eclogin-errors.pratikbx.26266 588d587
<pre>>>>>>>>>>>>>>>>>>>>>>>>>>>>>>>>>>>></pre>
Chetoenmannenitogitsoosttato
===========LOGPRO SUMMARY======================
Trigger: LogFileBodyStart OK, count=1
Expect: Warning in Body OK, expected = 0 of Any warning, got 0

The WAIVED status was propagated because the criteria set in testconfig were all met

X Megatest dashboard <4>					
sysname 🌾	ubuntu	ubuntu	ubuntu		
fsname 🌾	nfs	nfs	nfs		
'atapath 🌾	none	none	none		
runname 🌾	w15.2.08.44_b	w15.2.08.33_b	w15,2,08,22_b		
priority_5	PASS	PASS	PASS		
priority_4	PASS	PASS	PASS		
priority_3	PASS	PASS	FAIL		
priority_2	PASS	PASS	PASS		
priority_10_waiton_1	PASS	PASS	PASS		
priority_10	PASS	PASS	PASS		
priority_1	PASS	PASS	PASS		
neverrun	FAIL	FAIL	FAIL		
manual_example	FAIL	FAIL	FAIL		
logpro_required_fail	FAIL	FAIL	FAIL		
lineitem_pass	PASS	PASS	PASS		
lineitem_fail	FAIL	FAIL	FAIL		
ezlog_warn	WARN	WARN	WARN		
ezlog_pass	PASS	PASS	PASS		
<pre>ezlog_fail_then_pass</pre>	PASS	PASS	PASS		
ezlog_fail	WAIVED	WAIVED	FAIL		
ez_pass	PASS	PASS	PASS		
ez_fail	FAIL	FAIL	FAIL		
ez_exit2_fail	FAIL	FAIL	FAIL		
skit_1	FAIL	FAIL	FAIL		
exit_0	PASS	PASS	PASS		
all_toplevel	PASS	PASS	PASS		

Waiver Propagation

waiver name

waiver rule type

logpro_file input_glob
matching file(s) will be diff'd with previous run and logpro applied
if PASS or WARN result from logpro then WAIVER state is set
#

#

[waivers]

waiver 1 logpro lookittmp.log

[waiver rules]

This builtin rule is the default if there is no <waivername>.logpro file

diff diff %file1% %file2%

This builtin rule is applied if a <waivername>.logpro file exists

logpro diff %file1% %file2% | logpro %waivername%.logpro %waivername%.html

example rules

Direct Access to Megatest Functions

- · -repl
 - This will start a read-eval-print loop allowing you to directly call Megatest calls.
- · -load test.scm
 - This will load the scheme source code and exectute it in the Megatest context.

New Features in v1.55

- Task/Test search path
 - organize your tests in different directories
 - reuse tests from other flows
- · Automatic SKIP handling
 - Crontab friendly runs (can overlap)
- "itemmatch" mode
 - iterated tests block only on previous samenamed iteration